# Omnis Managed Portfolio Service - Adventurous

August 2021

#### Portfolio Objective

The Service is designed for an adventurous investor, who should be:

- An experienced investor who has used a range of different investment products in the past.
- In general terms, they will understand that investment products should be held for a minimum period of five years.
- They will be prepared to accept fluctuation in the value of their investments in order to be able to obtain a higher rate of return in the long run.
- They are similarly not likely to be concerned if the value of their investments were to fall in the short term.

The Service aims to improve total returns and actively manage short-term risks through increasing or decreasing holdings in asset classes and individual funds. These allocations are determined by the Openwork Wealth Services Limited investment team, which benefits from full transparency of the funds' underlying investments, and is controlled through a strict governance framework.

#### Risk Range

The Openwork Partnership will risk-rate investors based on their answers to a number of questions and appropriate validation.









#### This portfolio is risk-rated as Adventurous

Launch Date 24 April 2017

## Yield

|  | The anticipated | vield for this | portfolio is | 1.10% |
|--|-----------------|----------------|--------------|-------|
|--|-----------------|----------------|--------------|-------|

#### Annual Management Charge

The annual management charge for this portfolio is 0.69%

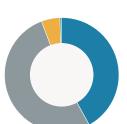
#### **Ongoing Charges Figure**

The Ongoing Charges Figure for this portfolio is 0.74%

#### Portfolio Holdings

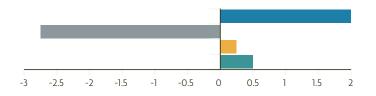
| Omnis UK All Companies Fund<br>Franklin Templeton Investments                         | 16.75%             |
|---|--------------------|
| Omnis Income & Growth Fund<br>Jupiter Asset Management                                | 21.15%             |
| Omnis UK Equity Income Fund<br>Royal London Asset Management                          | 1.75%              |
| Omnis UK Smaller Companies Fund<br>Franklin Templeton Investments                     | 2.35%              |
| Omnis US Equity Leaders Fund<br>T.Rowe Price  | 12.45%             |
| Omnis US Smaller Companies Fund T.Rowe Price  | 2.20%              |
| Omnis European Equity Leaders Fund Fidelity International                             | 7.05%              |
| Omnis European Equity Opportunities Fund Barings                                      | 5.70%              |
| Onmis Japanese Equity Fund Schroder Investment Management                             | 10.00%             |
| Omnis Asia Pacific (ex. Japan) Equity Fund Veritas Asset Management                   | 5.00%              |
| Omnis Global Emerging Markets Equity Leaders Fund Fidelity International              | 5.05%              |
| Omnis Global Emerging Markets Equity Opportunities Fun<br>Somerset Capital Management | d <sub>4.80%</sub> |
| Omnis UK Gilt Fund Columbia Threadneedle Asset Management                             | 5.25%              |
| Cash  | 0.50%              |

#### **Current Asset Allocation**



| UK Equity            | 42.00% |
|----------------------|--------|
| International Equity | 52.25% |
| Sterling Bonds       | 5.25%  |
| Cash                 | 0.50%  |

# Overweight/underweight Position Relative to Strategic Asset Allocation





### Discrete Annual Performance (as at 31 July 2021)

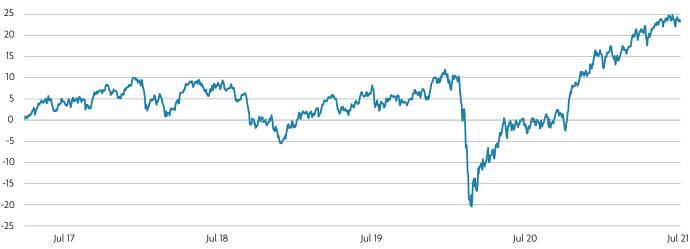
|           | 31/07/2020<br>31/07/2021 | 31/07/2019<br>31/07/2020 | ,      | · , , | 31/07/2016<br>31/07/2017 |
|-----------|--------------------------|--------------------------|--------|-------|--------------------------|
| Portfolio | 27.26%                   | -9.41%                   | -0.68% | 4.41% | -                        |

The above figures show the indicative performance of the portfolio, which includes all asset allocation trades. Your individual performance will depend on the date of your investment.

When investing, it is always important to take a medium to long-term perspective. This is because shorter term periods can be much more volatile and deliver lower and sometimes negative returns, as illustrated by the rolling 12-month periods shown above.

Source: FE Analytics, total return bid-bid annualised (to 31 July 2021), after ongoing fund charges.

# Performance Since Launch (%)



Source: Omnis internal model, data to 31 July 2021.

#### Cumulative Performance

|           | 1 Month | 3 Months | 6 Months | Year to date |
|-----------|---------|----------|----------|--------------|
| Portfolio | -0.14%  | 2.01%    | 9.86%    | 9.88%        |

|           | 1 Year | 3 Years | 5 Years | Since launch |
|-----------|--------|---------|---------|--------------|
| Portfolio | 27.26% | 14.50%  | +       | 24.13%       |

Source: FE Analytics, data to 31 July 2021.

RISK WARNINGS AND OTHER IMPORTANT INFORMATION: The Omnis Managed Portfolio Service is provided by Openwork Wealth Services Limited (OWSL), a member of the Openwork group of companies. Openwork Wealth Services Limited is registered in England and Wales under registration number 10266077. This document was issued by by Omnis Investment Limited. The Omnis Managed Investments ICVC and the Omnis Portfolio Investments ICVC are authorised Investment Companies with Variable Capital. The authorised corporate director of the Omnis Managed Investments ICVC and the Omnis Portfolio Investments ICVC is Omnis Investments Limited, registered in England and Wales under registration number 06582314. Omnis Investments Limited does not offer investment advice nor make recommendations regarding investments. Potential investors are particularly advised to read the specific risks and charges applicable to the Funds which are contained in the Prospectus and Key Investor Information Documents (KIIDs). Openwork Wealth Services Limited and Omnis Investments Limited are both authorised and regulated by the Financial Conduct Authority, 12 Endeavour Square, London E20 1JN and the Registered Office for both companies is: Washington House, Lydiard Fields, Swindon, Wiltshire, SN5 8UB. Past performance is not a guide to future performance. The value of an investment and any income from it can fall as well as rise as a result of market and currency fluctuations. You may not get back the amount you originally invested.

