Omnis Managed Portfolio Service

- Moderately Cautious

June 2025

Portfolio Objective

The Service is designed for a moderately cautious investor, who should

- Limited experience of investments products, but does show some interest in keeping up to date with financial matters.
- An understanding that in general terms investment products should be held for a minimum period of five years.
- A preference for outcomes that have a degree of certainty, although they will understand that their investments could rise or fall.

The Service aims to improve total returns and actively manage short-term risks through increasing or decreasing holdings in asset classes and individual funds. These allocations are determined by the Omnis Investments Limited investment team, which benefits from full transparency of the funds' underlying investments, and is controlled through a strict governance framework.

Risk Range

The Adviser will risk-rate investors based on their answers to a number of questions and appropriate validation.

O Limited risk O Cautious O Balanced O Adventurous O Speculative

0.57%

This portfolio is risk-rated as Moderately Cautious

Launch Date

01 May 2019

Yield

The anticipated yield for this portfolio is 2.56%

Annual Management Charge

The annual management charge for this portfolio is 0.55%

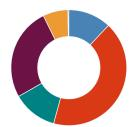
Ongoing Charges Figure

The Ongoing Charges Figure for this portfolio is

Portfolio Holdings

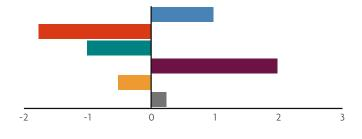
Omnis UK All Companies Fund	4.75%
Franklin Templeton Investments	
Omnis Income & Growth Fund	4.75%
Ninety One	
Omnis UK Smaller Companies Fund	2.50%
Franklin Templeton Investments & Fidelity International	
Omnis US Equity Leaders Fund	16.73%
T.Rowe Price & SSGA	
Omnis US Smaller Companies Fund	7.25%
Janus Henderson Investors	
Omnis European Equity Leaders Fund	4.88%
Fidelity International	
Omnis European Equity Opportunities Fund	4.88%
Barings	
Omnis Japanese Equity Fund	3.15%
Schroder Investment Management	3.1370
Omnis Asia Pacific (ex. Japan) Equity Fund	1.25%
Veritas Asset Management	
Omnis Global Emerging Markets Equity Leaders Fund	2.23%
Fidelity International	
Omnis Global Emerging Markets Equity Opportunities Fund	1.88%
Lazard Capital Management	
Omnis UK Gilt Fund	9.75%
Columbia Threadneedle Asset Management	
Omnis Sterling Corporate Bond Fund	2.75%
Columbia Threadneedle Asset Management	
Omnis Global Bond Fund	11.50%
Western Asset Management	5075
Omnis Strategic Bond Fund	14.50%
Fidelity International	11.5070
Omnis Diversified Returns Fund	2.25%
Fulcrum Asset Management	2.23/0
Omnis Short-Dated Bond Fund	3.50%
AXA Investment Managers	3.3076
Omnis Absolute Return Bond Fund	1.25%
Hermes Investment Management	1.23/0
Cash	0.25%

Current Asset Allocation



UK Equity	12.00%
International Equity	42.25%
Sterling Bonds	12.50%
Non-Sterling Bonds	26.00%
Alternative Strategies	7.00%
Cash	0.25%

Overweight/Underweight Position Relative to **Strategic Asset Allocation**





Discrete Annual Performance (as at 30/05/2025)

	31/05/2024	31/05/2023	31/05/2022	31/05/2021	31/05/2020
	31/05/2025	31/05/2024	31/05/2023	31/05/2022	31/05/2021
Portfolio	4.07%	9.45%	-4.60%	-2.10%	13.44%

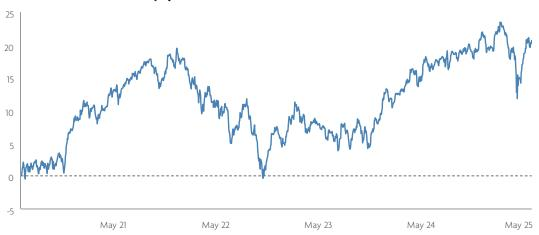
The above figures show the indicative performance of the portfolio, which includes all asset allocation trades. Your individual performance will depend on the date of your investment.

The last 12 months...

When investing, it is always important to take a medium to long-term perspective. This is because shorter term periods can be much more volatile and deliver lower and sometimes negative returns, as illustrated by the rolling 12-month periods shown above.

Source: FE Analytics, total return bid-bid annualised (to 30 May 2025), after ongoing fund charges.

Five Year Performance (%)



2.42% -0.53% -0.20% 1.10%	1 Month	3 Months	6 Months	Year to date
	2.42%	-0.53%	-0.20%	1.10%

1 Year	3 Years	5 Years	Since launch
4.07%	8.67%	20.68%	20.03%

Source: FE Analytics, data to 30 May 2025. Chart shows performance over past 12 months. Table shows growth over different timeframes since launch.

RISK WARNINGS AND OTHER IMPORTANT INFORMATION: The Omnis Managed Portfolio Service is provided by Omnis Investments Limited, a member of the Openwork group of companies. Omnis Investments Limited is registered in England and Wales under registration number o6582314. This document was issued by Omnis Investments Limited. The Omnis Managed Investments ICVC and the Omnis Portfolio Investments ICVC are authorised Investment Companies with Variable Capital. The authorised corporate director of the Omnis Managed Investments ICVC and the Omnis Portfolio Investments ICVC is Omnis Investments Limited. Omnis Investments Limited does not offer investment advice nor make recommendations regarding investments. Potential investors are particularly advised to read the specific risks and charges applicable to the Funds which are contained in the Prospectus and Key Investor Information Documents (KIIDs). Omnis Investments Limited is authorised and regulated by the Financial Conduct Authority, 12 Endeavour Square, London E20 1JN and the Registered Office is: Auckland House, Lydiard Fields, Swindon, Wiltshire, SN5 8UB. Past performance is not a guide to future performance. The value of an investment and any income from it can fall as well as rise as a result of market and currency fluctuations. You may not get back the amount you originally invested.

